

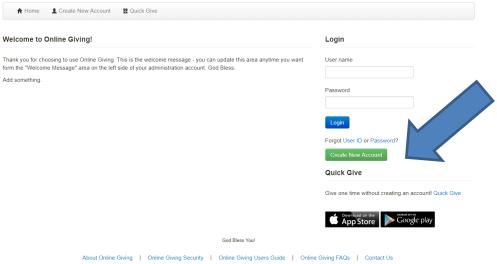
Creating an account for Online Giving is simple and convenient!

Please follow the below steps to create an account and setup your first recurring donation:

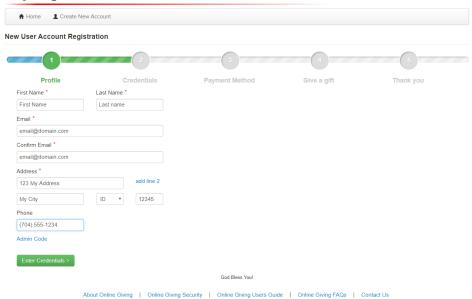
1. Simply go to your parish's website and click on the Online Giving button.

Once you have clicked the button, click on create new account.

St Joseph Church



2. This will bring you to the donor sign up wizard. Complete your profile information. St Joseph Church

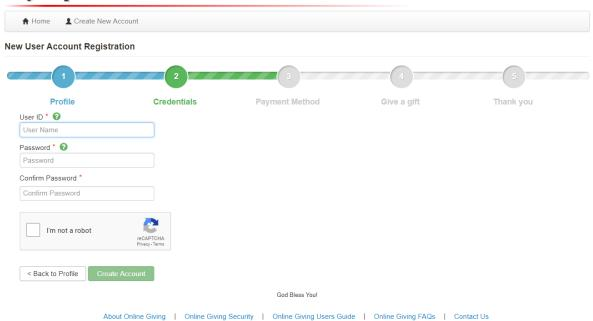






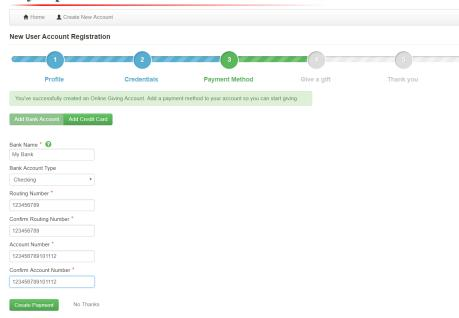
3. Create a user id and password.

St Joseph Church



4. Enter your preferred payment method.

St Joseph Church





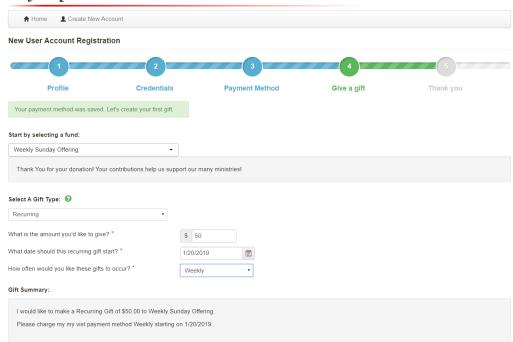


You may also enter a credit card.



5. Setup your first recurring donation and then click submit gift.

St Joseph Church







6. You will receive a confirmation email shortly for confirming your recurring donation!

St Joseph Church



Thank you for creating a new Online Giving account.

A confirmation email has been sent to your email address.



